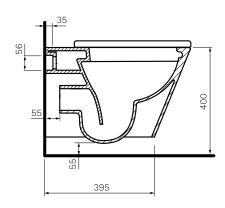
## Linfa Wall Hung Pan

**Product Code: PN780** 

The Linfa Wall Hung Pan combines a classically simple design aesthetic with outstanding Rimless performance features and comes standard with the PARISI Easy Clean ceramic glaze. A compact, smooth sided wall faced pan complete with an impressive heavy grade, lift off, soft close toilet seat.





## **Specifications**

**Colour / Finish** — White / Gloss

**Material** — Ceramic

Rim Type — PARISI Rimless

Seat Type — Soft Close / Slim Heavy Grade / Easy Lift-off / UV

Resistant / Antibacterial (PN5765)

**Surface Hygiene** — Easy Clean Antibacterial Protection

Dimensions365 x 530 x 345mmP Trap210mm Height FFL

**Water Inlet** — Back Inlet 350mm Height FFL

**WELS** - 4 STAR 4.5/3L 3.3L Average Flush

Cistern Options — Compatible with Concealed Cisterns (PA120, PA121,

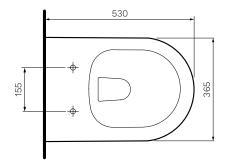
PA140, PA141)

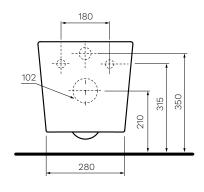
**Button Options** — Compatible with Push Button Panels and Remote

Button Sets (PA221 - PA265)

1 Year on Seat

10 Years







Warranty







